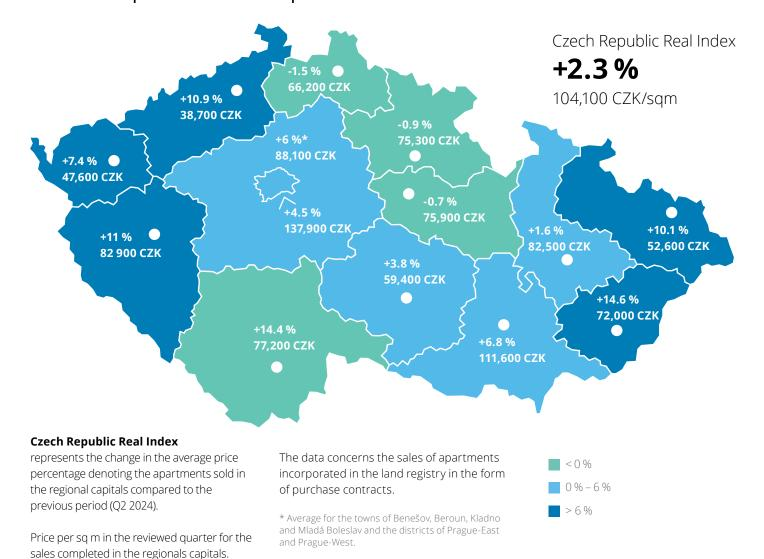
Deloitte.

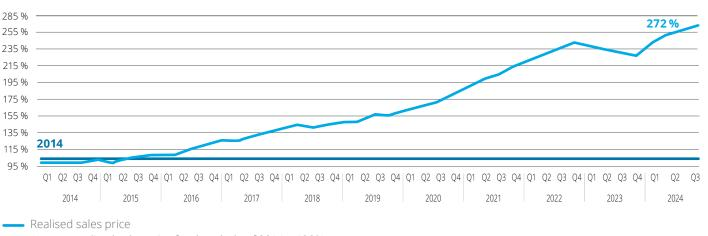


Deloitte Real Index Q3 2024

Actual prices of apartments sold in the CR



Development of the actual apartment sales prices index in Prague and regional capitals



Average price, aggregate transaction volume and the number of sales in the reviewed period Q3 2024 per segment in Prague and regional capitals



Development projects 124,500 CZK/sqm CZK 13.2 billion

CZK 13.2 billion sales 1,728 (of which 1,012 first sales)



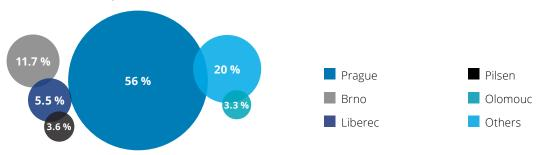
Brick houses 98,000 CZK/sqm CZK 5.9 billion sales 1,011

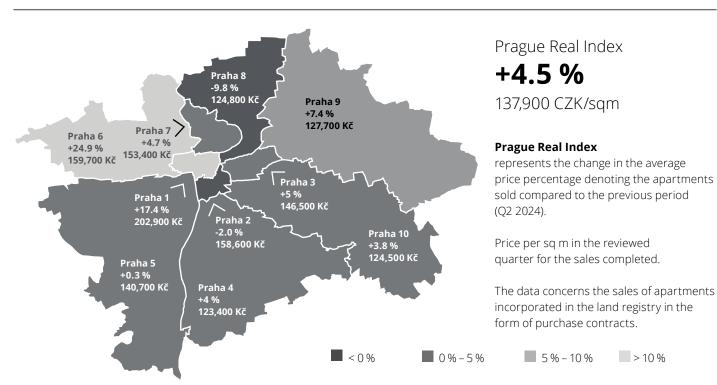


Prefab. apartment buildings 73,400 CZK/sqm CZK 5.3 billion sales 1,209

first sales 123,100 CZK/sqm re-sales 126,494 CZK/sqm apartments marked as sold by developers 136,000 CZK/sqm

Structure of the apartment sales volume in Q3 2024





Average price, aggregate transaction volume and the number of sales in the reviewed period Q3 2024 per segment in Prague



Development projects 150,400 CZK/sqm

CZK 7.9 billion 852 sales (of which 462 first sales)



Brick houses 136,000 CZK/sqm CZK 3.4 billion

422 sales



Prefab. apartment buildings 110,100 CZK/sqm CZK 2.0 billion 313 sales

first sales 155,086 CZK/sqm re-sales 144,886 CZK/sqm apartments marked as sold by developers 147,800 CZK/sqm