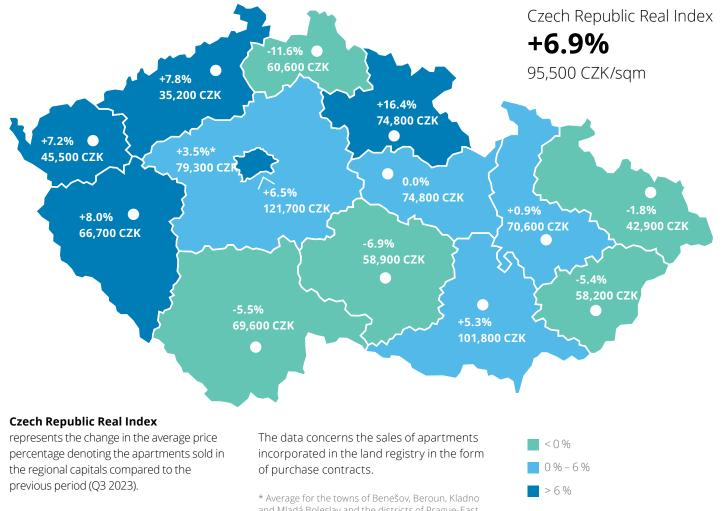
Deloitte.



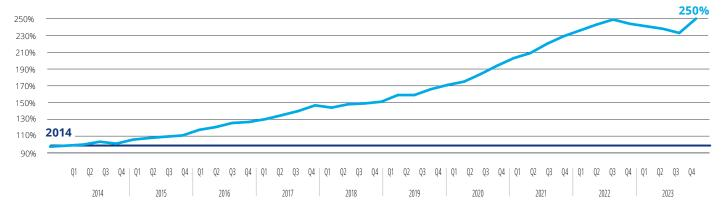
Deloitte Real Index Q4 2023

Actual prices of apartments sold in the CR



Price per sq m in the reviewed quarter for the sales completed in the regionals capitals.

Development of the actual apartment sales prices index in Prague and regional capitals



Realised sales price

 Average realised sales price for the whole of 2014 = 100% All the prices include VAT

and Mladá Boleslav and the districts of Prague-East and Prague-West.

Average price, aggregate transaction volume and the number of sales in the reviewed period Q4 2023 per segment in Prague and regional capitals



Development projects 113,500 CZK/sqm C7K 22.2 billion

CZK 22.2 billion sales 3,203 (of which 2,107 first sales)



Brick houses 89,500 CZK/sqm CZK 8.6 billion

sales 1,580

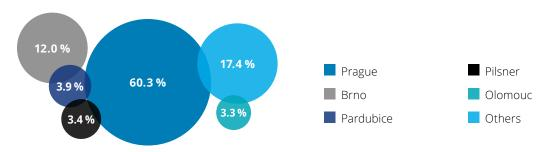


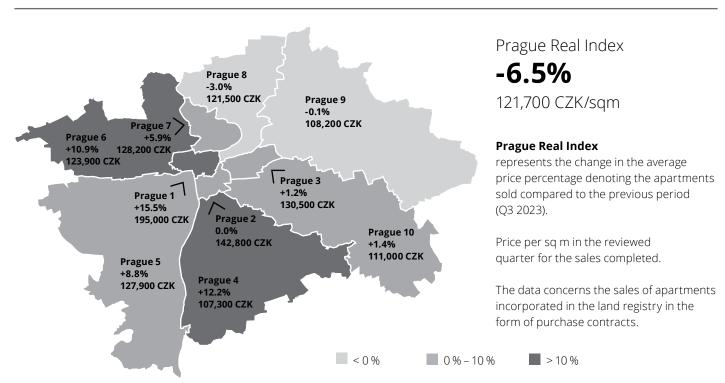
Prefab. apartment buildings

71,900 CZK/sqm CZK 8.1 billion sales 2,042



Structure of the apartment sales volume in Q4 2023





Average price, aggregate transaction volume and the number of sales in the reviewed period Q4 2023 per segment in Prague



Development projects 131,000 CZK/sqm

CZK 14.5 billion 1,781 sales (of which 1,183 first sales)



Brick houses 119,000 CZK/sqm CZK 5.3 billion

738 sales



Prefab. apartment buildings 98,800 CZK/sqm CZK 3.7 billion 659 sales

first sales 130,200 CZK/sqm re-sales 132,600 CZK/sqm apartments marked as sold by developers 147,600 CZK/sqm