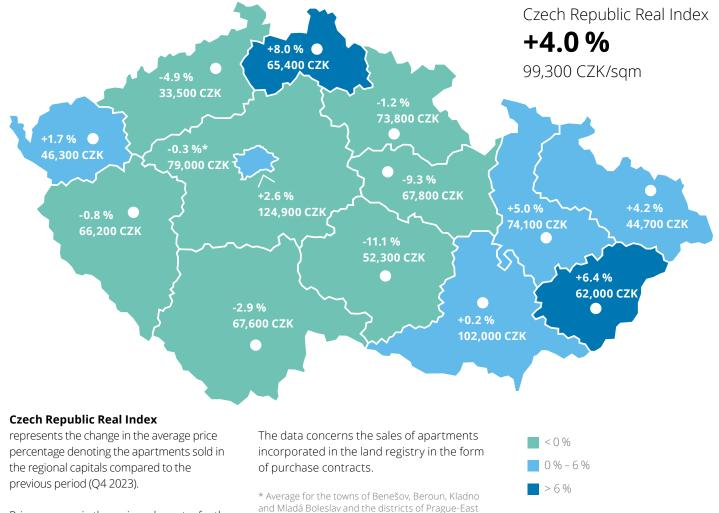
Deloitte.



Deloitte Real Index Q1 2024

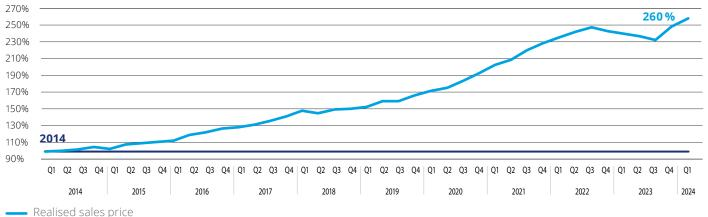
Actual prices of apartments sold in the CR



Price per sq m in the reviewed quarter for the sales completed in the regionals capitals.

and Mladá Boleslav and the districts of Prague-East and Prague-West.

Development of the actual apartment sales prices index in Prague and regional capitals



 Average realised sales price for the whole of 2014 = 100% All the prices include VAT

Average price, aggregate transaction volume and the number of sales in the reviewed period Q1 2024 per segment in Prague and regional capitals



Development projects 119,500 CZK/sqm CZK 21.5 billion

CZK 21.5 billion sales 2,929 (of which 1,965 first sales)



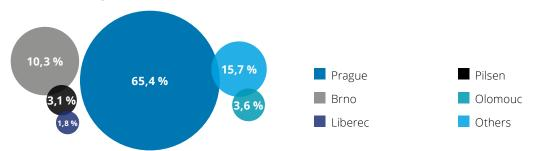
Brick houses 90,900 CZK/sqm CZK 7.4 billion sales 1 323




Prefab. apartment buildings 73,400 CZK/sqm CZK 7.6 billion sales 1 875

first sales 119,700 CZK/sqm re-sales 119,000 CZK/sqm apartments marked as sold by developers 135,700 CZK/sqm

Structure of the apartment sales volume in Q1 2024





Average price, aggregate transaction volume and the number of sales in the reviewed period Q4 2023 per segment in Prague



Development projects 132,928 CZK/sqm

CZK 15.8 billion 1 960 sales (of which 1 407 first sales)



Brick houses 123,572 CZK/sqm

CZK 4.5 billion 599 sales



Prefab. apartment buildings 99,513 CZK/sqm CZK 3.6 billion 659 sales

first sales 130,500 CZK/sqm re-sales 139,200 CZK/sqm apartments marked as sold by developers 144,800 CZK/sqm